

22-23 Climate Survey for Students

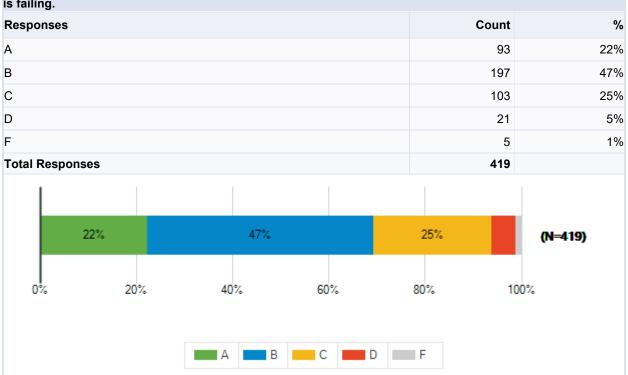
Survey Results

George Ranch High School

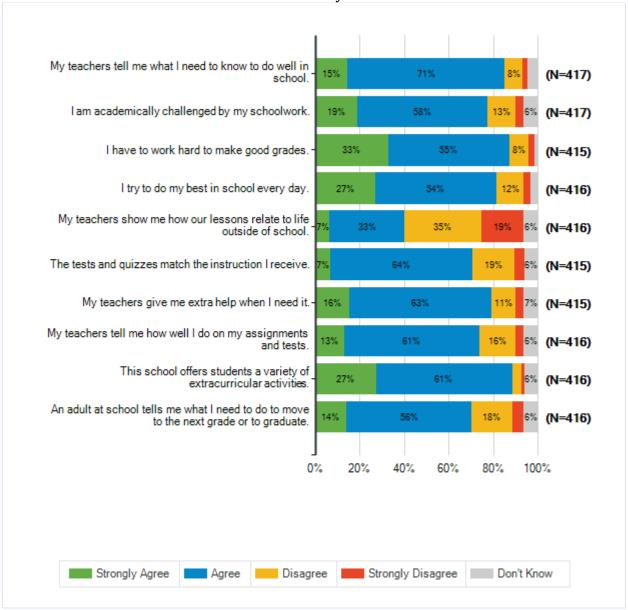
Lamar Consolidated ISD February 1 - March 21, 2023



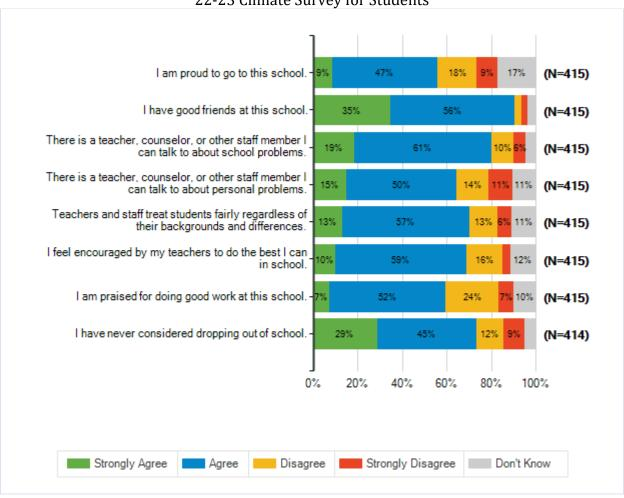
Students receive grades of A, B, C, D or F to report the quality of their work. What grade would you give the overall quality of the education at your school? On this scale, A represents outstanding, C is average and F is failing.



&r	ıbsp						
Нс	ow strongly do you agree or d	lisagree wit	h each of th	e following sta	atements?		
		Strongly Agree	Agree	Disagree	Strongly Disagree	Don't Know	Total Responses
	My teachers tell me what I	61	294	33	10	19	
(a)	need to know to do well in school.	15%	71%	8%	2%	5%	417
	Lam academically shallonged	80	242	54	15	26	417
(b)	I am academically challenged by my schoolwork.	19%	58%	13%	4%	6%	
	I have to work hard to make	136	227	34	12	6	
(c)	I have to work hard to make good grades.	33%	55%	8%	3%	1%	415
		113	226	51	12	14	
(d)	I try to do my best in school every day.	27%	54%	12%	3%	3%	416
	My teachers show me how	28	139	144	78	27	
(e)	our lessons relate to life outside of school.	7%	33%	35%	19%	6%	416
	The tests and guizzes metab	29	264	78	20	24	
(f)	The tests and quizzes match the instruction I receive.	7%	64%	19%	5%	6%	415
		65	263	46	14	27	
(g)	My teachers give me extra help when I need it.	16%	63%	11%	3%	7%	415
	My teachers tell me how well	55	252	67	15	27	
(h)	I do on my assignments and tests.	13%	61%	16%	4%	6%	416
	This school offers students a	114	254	17	7	24	
(i)	variety of extracurricular activities.	27%	61%	4%	2%	6%	416
	An adult at school tells me	59	234	75	21	27	
(j)	what I need to do to move to the next grade or to graduate.	14%	56%	18%	5%	6%	416



&r	bsp						
Но	w strongly do you agree or d	lisagree wit	h each of th	e following sta	atements?		
		Strongly Agree	Agree	Disagree	Strongly Disagree	Don't Know	Total Responses
	I am proud to go to this	36	196	73	39	71	
(a)	school.	9%	47%	18%	9%	17%	415
	I have good friends at this	145	231	12	11	16	
(b)	school.	35%	56%	3%	3%	4%	415
, .	There is a teacher, counselor,	77	255	41	23	19	
(c)	or other staff member I can talk to about school problems.	19%	61%	10%	6%	5%	415
/ IX	There is a teacher, counselor, or other staff member I can	62	206	59	44	44	445
(d)	talk to about personal problems.	15%	50%	14%	11%	11%	415
	Teachers and staff treat students fairly regardless of	55	236	52	26	46	
(e)	their backgrounds and differences.	13%	57%	13%	6%	11%	415
	I feel encouraged by my	42	244	67	14	48	
(f)	teachers to do the best I can in school.	10%	59%	16%	3%	12%	415
	Lam praised for doing good	30	217	99	28	41	
(g)	I am praised for doing good work at this school.	7%	52%	24%	7%	10%	415
	I have never considered	119	185	50	39	21	
(h)	dropping out of school.	29%	45%	12%	9%	5%	414

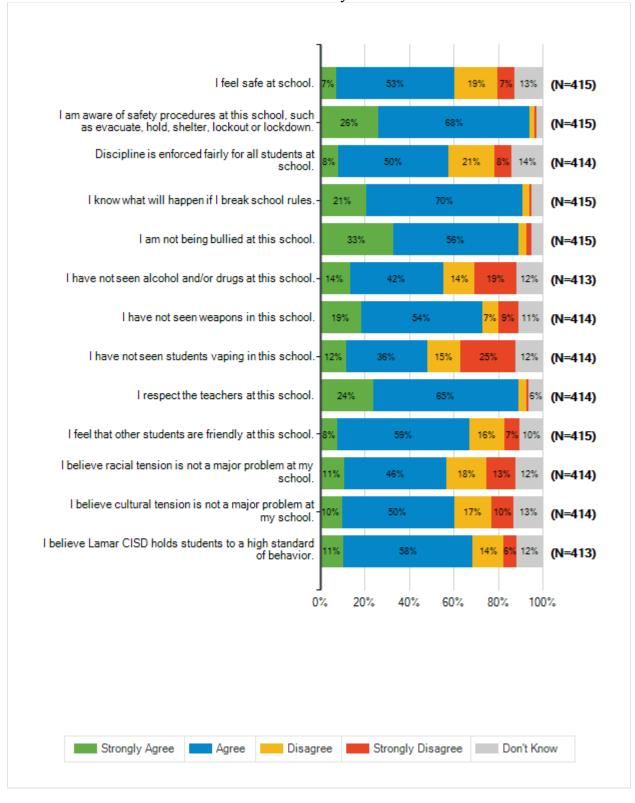


	ıbsp						
Ho	w strongly do you agree or d	Strongly Agree	Agree	e following st Disagree	Strongly Disagree	Don't Know	Total Response
	I receive support that	36	216	78	24	60	•
a)	addresses my individual needs.	9%	52%	19%	6%	14%	414
	I receive the support I need to	44	254	59	16	42	
b)	prepare for the next grade level/life after high school.	11%	61%	14%	4%	10%	415
		46	278	41	13	37	
c)	My teacher(s) is/are available when needed.	11%	67%	10%	3%	9%	415
		62	234	58	26	35	
d)	I adapt to changes easily.	15%	56%	14%	6%	8%	415
		57	224	73	31	29	
(e)	I handle frustrations well.	14%	54%	18%	7%	7%	414
	I can complete all my	52	232	78	24	28	
f)	assignments in a timely manner.	13%	56%	19%	6%	7%	414
	I receive support that addres	ses my indivi	dual needs	3% 524	% 1	<mark>9% </mark>	(N=414)
	I receive the support I ne grade le	ed to prepare evel/life after h		1%	61%	14% 10% ((N=415)
	My teacher(s) is/ar	e available wh	nen needed	11%	67%	10% 9% (N=415)
	1	adapt to char	nges easily	15%	56%	14% 6% 8% ((N=415)
		l handle frustr	ations well.	14%	54%	18% 7% 7% (N=414)
	I can complete all my assign	ments in a tim	ely manner	13%	56%	19% 6% 7% (N=414)
			0%	20%	40% 60%	80% 100%	;
	Strongly Agree	Agree	Disagre	e Stron	gly Disagree	Don't Know	v

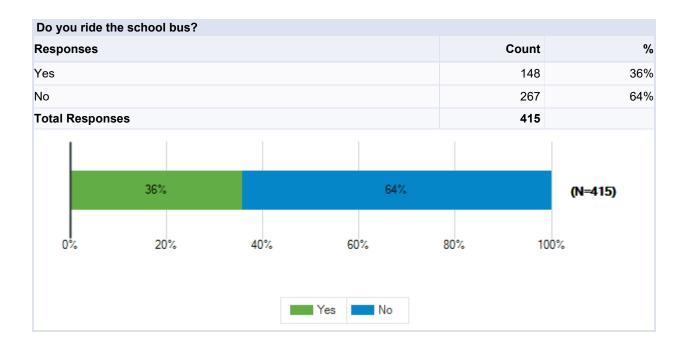
How strongly do you agree or disagree with each of the following statements? Strongly Strongly Total Agree Disagree **Don't Know** Agree Disagree Responses A principal, teacher, guidance 36 166 108 62 43 counselor, or college & career (a) facilitator has given me 415 40% 15% 10% 9% 26% advice on how to apply for scholarships. A principal, teacher, guidance counselor, or college & career 34 186 103 54 38 (b) facilitator has given me advice on how to get into 415 8% 45% 25% 13% 9% college or workforce development programs. A principal, teacher, guidance 31 207 90 51 35 counselor, or college & career (c) facilitator has explored post-414 7% 12% 50% 22% 8% high school career and education paths with me. A principal, teacher, guidance counselor, or college & career facilitator has given me advice on how to - 9% 40% 26% 15% 10% (N=415)apply for scholarships. A principal, teacher, guidance counselor, or college & career facilitator has given me advice on how to get -8% 45% 25% 13% 9% (N=415)into college or workforce development programs. A principal, teacher, guidance counselor, or college & career facilitator has explored post-high school -50% 22% 8% (N=414)career and education paths with me. 0% 20% 40% 60% 80% 100% Strongly Agree Agree Disagree Strongly Disagree Don't Know

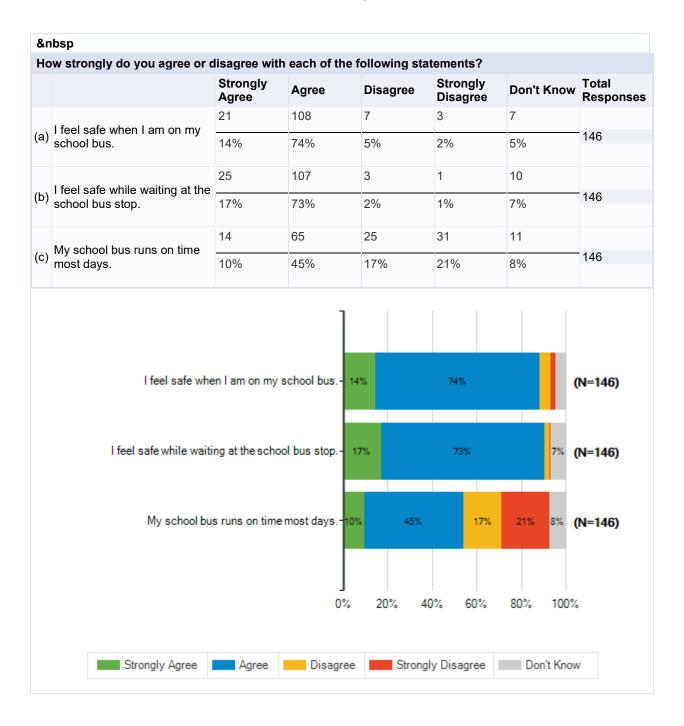
How strongly do you agree or disagree with each of the following statements? **Strongly** Strongly Total Agree Disagree **Don't Know** Responses Agree Disagree 143 9 236 21 6 My parents/guardians ask me about my day at school. 415 34% 5% 57% 1% 2% 76 189 97 24 28 My parents/guardians (b) participate in school activities 414 18% 46% 23% 6% 7% with me. My parents/guardians 57 201 78 26 53 (c) communicate with my teachers about how I am 415 14% 48% 19% 6% 13% doing in school. My parents/guardians or 95 248 32 16 24 other family members help 415 me with my homework if I 23% 60% 8% 4% 6% ask. My parents/guardians ask me about my day at school. -34% 57% (N=415) My parents/guardians participate in school activities 46% 23% (N=414)with me. My parents/guardians communicate with my teachers 13% (N=415)about how I am doing in school. My parents/guardians or other family members help me 23% 60% (N=415)with my homework if I ask. 0% 20% 40% 60% 80% 100% Strongly Agree Agree Strongly Disagree Don't Know Disagree

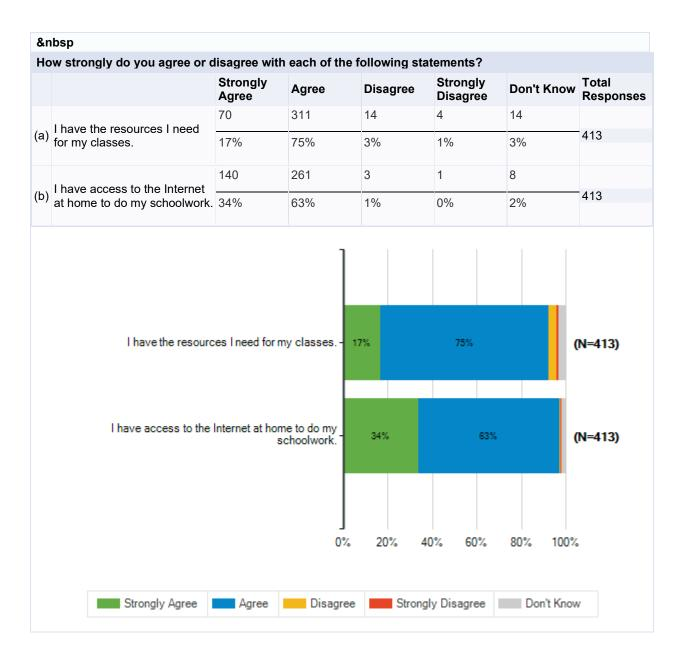
How strongly do you agree or disagree with each of the following statements?							
Ho	w strongly do you agree or d	Strongly Agree	Agree	e following sta	Strongly Disagree	Don't Know	Total Responses
		30	221	80	31	53	
(a)	I feel safe at school.	7%	53%	19%	7%	13%	415
	I am aware of safety procedures at this school,	109	282	9	4	11	
(b)	such as evacuate, hold, shelter, lockout or lockdown.	26%	68%	2%	1%	3%	415
	D I	34	205	85	32	58	
(c)	Discipline is enforced fairly for all students at school.	8%	50%	21%	8%	14%	414
	Limano de la compania del compania del compania de la compania del compania del compania de la compania del	86	292	12	3	22	
(d)	I know what will happen if I break school rules.	21%	70%	3%	1%	5%	415
	I am not being bullied at this	137	233	14	10	21	
(e)	school.	33%	56%	3%	2%	5%	415
	I have not seen alcohol	56	173	58	77	49	
(f)	and/or drugs at this school.	14%	42%	14%	19%	12%	413
	I have not seen weapons in	78	223	30	38	45	
(g)	this school.	19%	54%	7%	9%	11%	414
	I have not seen students	49	150	62	103	50	
(h)	vaping in this school.	12%	36%	15%	25%	12%	414
	I respect the teachers at this	100	268	16	4	26	
(i)	school.	24%	65%	4%	1%	6%	414
	I foul that ather attribute and	32	246	66	28	43	
(j)	I feel that other students are friendly at this school.	8%	59%	16%	7%	10%	415
	I believe racial tension is not	45	190	75	54	50	
(k)	a major problem at my school.	11%	46%	18%	13%	12%	414
	I believe cultural tension is	41	208	70	41	54	
(I)	not a major problem at my school.	10%	50%	17%	10%	13%	414
	I believe Lamar CISD holds	44	239	58	23	49	
(m)	students to a high standard of behavior.	11%	58%	14%	6%	12%	413

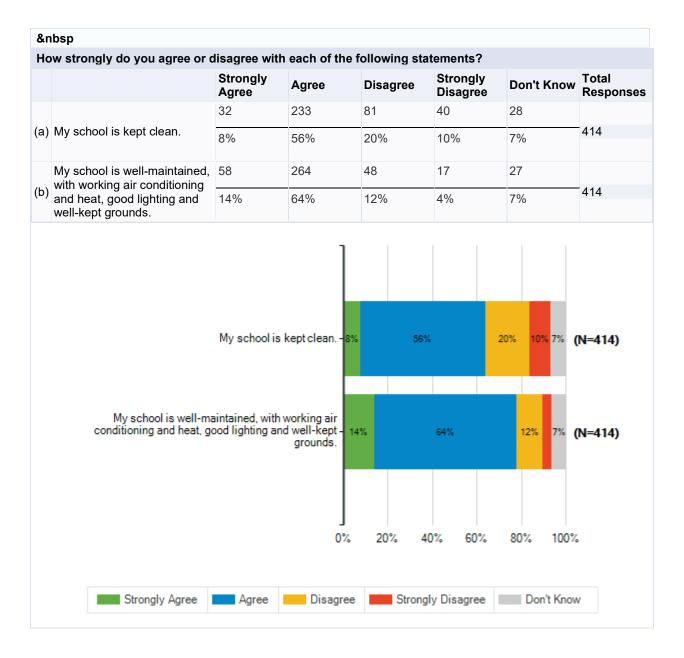


Bullying	-	Strongly	Agree	Disagree	Strongly	Don't Know	Total
If I te	ell a teacher or other adult	Agree 46	245	38	Disagree 13	71	Responses
that s that y to he		11%	59%	9%	3%	17%	413
04		33	184	78	52	67	
that I	ents here make it clear bullying is not tolerated.	8%	44%	19%	13%	16%	414
T		71	247	41	10	45	
that I	chers here make it clear bullying is not tolerated.	17%	60%	10%	2%	11%	414
	If I tell a teacher or otl bullying me, that person v			1%	59%	9% 17% (N=413)
		will do someth	ning to help. ⁻¹	1% :	19%)	N=413) N=414)
	bullying me, that person v	will do someth	llying is not tolerated.			13% 16% (
	bullying me, that person v Students here make it	will do someth	llying is not tolerated.	6 44%	19%	13% 16% (N=414)



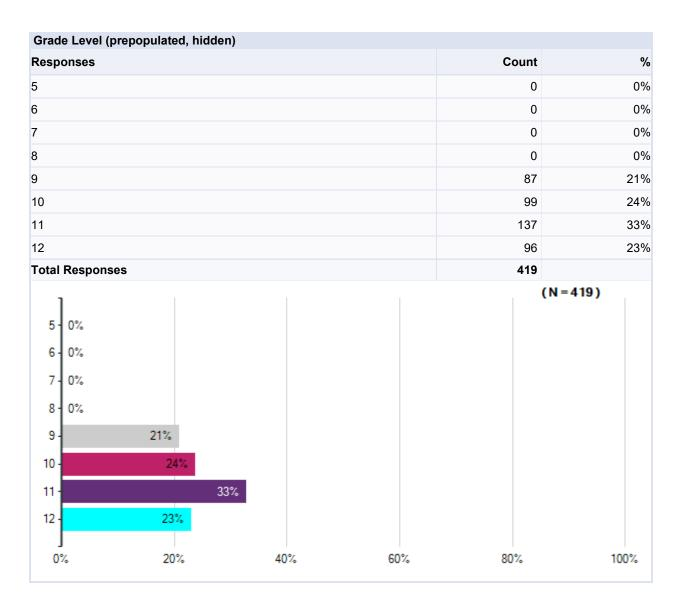


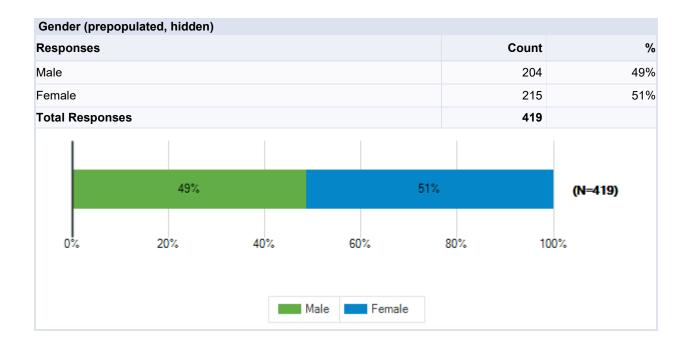


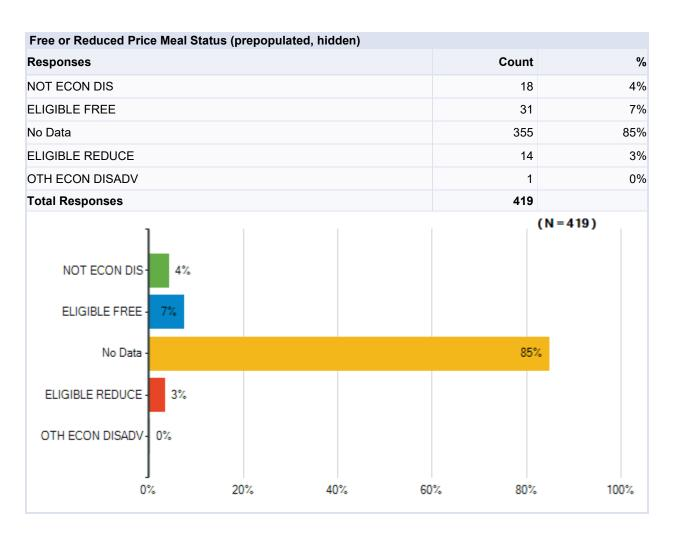


Overall Perceptions of Equity Thinking about Lamar CISD, how strongly do you agree or disagree with each of the following statements? **Strongly** Strongly **Total** Agree Disagree **Don't Know** Agree Disagree Responses 42 260 35 13 64 All students have equitable 414 (a) access and opportunity to 10% 63% 8% 3% 15% succeed. 40 233 25 19 95 The district distributes (b) resources equitably to all 412 10% 57% 6% 5% 23% schools in the district. The campus equitably 57 253 33 11 60 represents students and (c) families of diverse 414 14% 61% 8% 3% 14% backgrounds. 41 228 36 17 92 (d) Curriculum materials are culturally diverse. 414 10% 55% 9% 4% 22% All students have equitable access and opportunity to 63% 15% (N=414) succeed. The district distributes resources equitably to all schools in the district. 57% 23% (N=412)The campus equitably represents students and families 61% 14% (N=414)of diverse backgrounds. Curriculum materials are culturally diverse. - 10% 55% (N=414) 22% 0% 20% 40% 60% 80% 100% Strongly Agree Strongly Disagree Don't Know Agree Disagree

Culture and Climate Thinking about your school, how strongly do you agree or disagree with each of the following statements? Strongly Strongly Agree Disagree **Don't Know** Agree Disagree Responses 49 276 22 8 58 School leaders and staff at (a) my school are welcoming to 413 12% 67% 5% 2% 14% families of all cultures. School leaders and staff at 268 21 6 50 68 my school are welcoming to 413 families of all economic 12% 65% 5% 1% 16% backgrounds. School leaders and staff at 55 268 26 7 57 my school are welcoming to (c) families of all 413 13% 2% 14% 65% 6% races/ethnicities. 52 271 18 7 64 School leaders and staff at (d) my school are welcoming to 412 13% 66% 4% 2% 16% families of all religions. School leaders and staff at 53 274 12 8 66 my school are welcoming to 413 families who speak 13% 66% 3% 2% 16% languages other than English. School leaders and staff at my school are welcoming to 67% 14% (N=413)families of all cultures. School leaders and staff at my school are welcoming to (N=413) 65% families of all economic backgrounds. School leaders and staff at my school are welcoming to 65% 14% (N=413)families of all races/ethnicities. School leaders and staff at my school are welcoming to 66% 16% (N=412)families of all religions. School leaders and staff at my school are welcoming to 66% 16% (N=413)families who speak languages other than English. 0% 20% 40% 60% 80% 100% Strongly Agree Agree Disagree Strongly Disagree



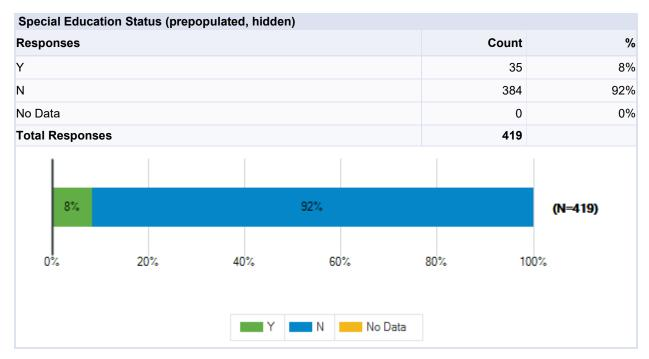


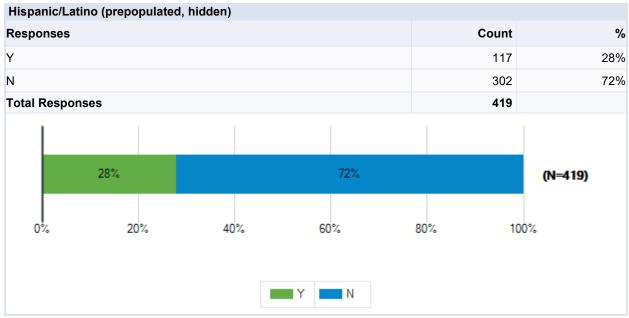


Language Spoken at Home(prepopulated, hidden)	Count	%
Responses		
AFRIKAANS	0	0%
AKAN	0	0%
ALBANIAN, TOSK	0	0%
AMHARIC	1	0%
ARABIC	4	1%
BALINESE	0	0%
BENGALI	0	0%
BOSNIAN	0	0%
BURMESE	0	0%
CAMBODIAN	0	0%
CANTONESE	2	0%
CEBUANO	0	0%
CHAOCHOW/TEOCHIU	0	0%
CHINESE	0	0%
CROATIAN	0	0%
CROW	0	0%
CZECH	0	0%
EFIK	0	0%
ENGLISH	338	81%
ESKIMO	0	0%
ESTONIAN	0	0%
ETHIOPIC	0	0%
EWE	0	0%
FARSI	1	0%
FINNISH	0	0%
FRENCH	3	1%
FUKIEN/HOKKIEN	0	0%
GERMAN	0	0%
GUJARATI	2	0%
HAINANESE	0	0%
HAITIAN-CREOLE	0	0%
HAKKA	0	0%
HAUSA	0	0%
HEBREW	0	0%
HINDI	2	0%
HUNGARIAN	0	0%
IBO/IGBO	4	1%
ILONGGO	0	0%

22 25 diffiate but vey for betweenes		
INDONESIAN	0	0%
ITALIAN	0	0%
JAPANESE	0	0%
KACHE	0	0%
KONKANI	0	0%
KOREAN	0	0%
KRIO	0	0%
KURDISH	0	0%
LAOTIAN	0	0%
LINGALA	0	0%
LITHUANIAN	0	0%
LUGANDA	0	0%
MALAY	0	0%
MALAYALAM	2	0%
MANDARIN	4	1%
MANDE	0	0%
MARATHI	0	0%
NATIVE AMERICAN LANGUAGES	0	0%
NEPALI	0	0%
NORWEGIAN	0	0%
No Data	0	0%
ORIYA	0	0%
OTHER LANGUAGES	1	0%
PANJABI	1	0%
PASHTO	0	0%
PILIPINO	1	0%
POLISH	0	0%
PORTUGUESE	1	0%
RUSSIAN	1	0%
SAMOAN	0	0%
SERBIAN	0	0%
SHANGHAI	0	0%
SHONA	0	0%
SIKKIMESE	0	0%
SINDHI	0	0%
SINHALESE	0	0%
SOMALI	0	0%
SOTHO	0	0%
SPANISH	31	7%
SWAHILI	0	0%
SWEDISH	0	0%

TAIWANESE/FORMOSAN/MIN NAN	0	0%
TAMIL	0	0%
TELUGU	0	0%
THAI	0	0%
TIBETAN	1	0%
TIGRINYA	0	0%
TIWA	0	0%
TURKISH	1	0%
UKRAINIAN	0	0%
URDU	2	0%
VIETNAMESE	13	3%
YORUBA	3	1%
Total Responses	419	





Race/Ethnicity (prepopulated, hidden)		
Responses	Count	%
White	231	55%
Asian	60	14%
American Indian or Alaskan Native	17	4%
Black or African American	106	25%
Native Hawaiian or Other Pacific Islander	5	1%
Total Responses	419	
Asian - 14% American Indian or Alaskan Native - 4% Black or African American - 25' Native Hawaiian or Other Pacific Islander - 1%	\$55% %	
J 0% 20%	% 40% 60%	80% 100%

